# **F** SU Window Series





Our Twinsulator<sup>™</sup> Series Windows offer extreme strength, durability and state of the art thermal performance. Designed for use in any weather condition, Twinsulator windows are engineered for a lifetime of worry free operation and performance. Available in Single Hung, Slider and Picture styles, Twinsulator windows offer just the right style for any type of home or light commercial project.



# RESIDENTIAL GOOD FOR YOUR HOME

Twinsulator Windows offer homeowners the very best in aluminum window construction. Designed for energy savings, extreme weather protection and thermal performance – Twinsulator is the only choice for many homeowners looking for quality and value.

Twinsulator Windows offer homeowners the following benefits:

- Condensation Resistance
- High Performance in Extreme Weather
- Heavy duty aluminum frame and sash for a strong and durable window system
- Lower Heating and Cooling Costs
- Years of Worry Free Window Operation
- No Hassle, Lifetime Limited Warranty



**QUALITY & PERFORMANCE** 

COMMERCIAL

Twinsulator Series Windows are also designed for the following light commercial applications:

- Multi-Family Projects
- Military / Government Buildings
- Schools / Education K-12
- University Housing
- Hotels / Motels
- Office Buildings
- Industrial Warehouse Spaces
- Public Housing



# VALUE BEYOND YOUR EXPECTATIONS.

Not only are Twinsulator Windows engineered to perform for a lifetime, but your new Twinsulator Windows are also certified by the following third party verifiers for efficiency, safety and performance.





# **Twinsulator ~ Engineered to Perform**

# Made of heavy aluminum extrusions, Twinsulator Series offers exceptional performance even under extreme conditions.



# Extremes with ThermaProtect<sup>™</sup>

For maximum insulation, our exclusive ThermaProtect<sup>™</sup> insulation barrier offers the very best in thermal protection from the elements. On its own, aluminum is known as a highly conductive material allowing energy to flow freely through the metal. But because of its intrinsic strength and durability, aluminum is the material of choice for building applications all over the world. Take that inherent strength and combine it with a technologically advanced application of a unique thermal barrier and you have the perfect design for window construction.

In order to negate the flow of heat or cold through aluminum, we have designed the ThermaProtect<sup>™</sup> insulation barrier that improves the window's performance while allowing homeowners to take advantage of the long term durability of their new windows.



Our ThermaProtect" barrier technology provides exceptional thermal performance for the life of your Twinsulator Windows.




### Enjoy a Lifetime Limited, No Hassle Warranty<sup>\*</sup> with Your Twinsulator Purchase

We all know that a warranty is only as good as the company behind it. The Twinsulator Window Series is backed by an industry leading, Top 100 Window & Door Manufacturer. All of us at NT Window pride ourselves on offering the very best in home improvement products and unparalleled customer service.

## **SINGLE HUNG WINDOWS**






Four layers of Weatherstripping Protection - Dual FinSil & Dual Q-Lon for maximum Wind and Weather Protection.



Secondary safety latch for added peace of mind.



Perfectly Designed Sweep Lock - Easy to Use

### **Single Hung Features**

- ThermaProtect<sup>™</sup> insulation barrier throughout the frame and sash for the very best in thermal protection from the elements.
- Powder coated aluminum extrusions
- 3/4" dual glaze Cardinal LowE<sup>3</sup> 366 double strength glass
- Warm XL Edge Spacer for increased efficiency
- Composite sweep lock for added strength
- Secondary spring latch for added peace of mind
- Four layers of weatherstripping protection Dual FinSil & Dual Q-Lon for maximum fortification
- Bottom sash tilts in for easy cleaning
- Quick tilt constant force balance
- Durable and easy to use half screen standard

### Additional Options:


- Double Cardinal LowE<sup>3</sup> 366
- Cardinal LowE<sup>3</sup> 340
- Laminated .030 Glass
- Tinted Glass
- New construction nailing fin



Twinsulator tilt-latch with an added safety feature.



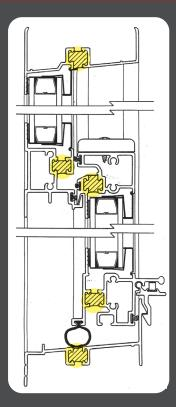
### Colors:



White

Black

# **T110 PROFILE**



### **TWINSULATOR SERIES GLASS PERFORMANCE OPTIONS**

Glass Package	Single Hung Without Grids		
<b>Dual Pane, Cardinal LowE<sup>3</sup> 366 with Argon</b> U-Factor Solar Heat Gain Coefficient	0.41 0.23		
<b>Dual Pane, Cardinal LowE<sup>3</sup> 340 with Argon</b> U-Factor Solar Heat Gain Coefficient	0.41 0.15		

For maximum insulation, our exclusive ThermaProtect™ insulation barrier offers the very best in thermal protection from the elements.

# SINGLE HUNG - T110 SPECS AT A GLANCE

Frame Depth - 25/8"

AAMA Rating - LC35\*

### **Sliding & Picture Window Features**

- ThermaProtect<sup>™</sup> insulation barrier throughout the frame and sash for the very best in thermal protection from the elements
- Powder coated aluminum extrusions
- 3/4" dual glaze Cardinal LowE<sup>3</sup> 366 double strength glass
- Warm XL Edge Spacer for increased efficiency
- Dual layers of weatherstripping protection -Dual FinSil for maximum fortification
- Integral weep system for improved drainage away from the home

### SLIDING



### TWINSULATOR SERIES GLASS PERFORMANCE OPTIONS

Glass Package	Slider Without Grids
<b>Dual Pane, Cardinal LowE<sup>3</sup> 366 with Argon</b> U-Factor Solar Heat Gain Coefficient	0.40 0.23
<b>Dual Pane, Cardinal LowE<sup>3</sup> 340 with Argon</b> U-Factor Solar Heat Gain Coefficient	0.40 0.15

### SLIDING - T140 SPECS AT A GLANCE


Frame Depth - 2 5/8"

AAMA Rating - LC40\*

\*Window size 72"x60"

### Additional Options:

- Double Cardinal LowE<sup>3</sup> 366
- Cardinal LowE<sup>3</sup> 340
- Laminated .030 Glass
- Tinted Glass
- New construction nailing fin



### PICTURE



### TWINSULATOR SERIES GLASS PERFORMANCE OPTIONS

Glass Package	Picture Without Grids		
<b>Dual Pane, Cardinal LowE<sup>3</sup> 366 with Argon</b> U-Factor Solar Heat Gain Coefficient	0.32 0.25		
<b>Dual Pane, Cardinal LowE<sup>3</sup> 340 with Argon</b> U-Factor Solar Heat Gain Coefficient	0.33 0.17		

### PICTURE WINDOW SPECS AT A GLANCE

Frame Depth - 2 5/8"

AAMA Rating - C50\*

\*Window size 72" x72"

6

# <section-header>OPDEVIOUSGlas:SainSainSainSainSainSainSainSainSainSainSainSainSainSainSainSainSainSainSainSainSainSainSainSainSainSainSainSainSainSainSainSainSainSainSainSainSainSainSainSainSainSainSainSainSainSainSainSainSainSainSainSainSainSainSainSainSainSainSainSainSainSainSainSainSainSainSainSainSainSainSainSainSainSainSainSainSainSainSainSainSainSainSainSainSainSainSainSainSainSainSainSainSainSainSainSainSainSainSainSainSainSainSainSainSainSainSainSainSainSainSainSainSainSain<

### Warranty

### Lifetime Limited Warranty\*

Enjoy peace of mind and worry free operation of your Twinsulator Windows with our Lifetime Limited Warranty\*. No hassles, no small print, no registration - Just excellent coverage for your new windows.

\*See printed warranty for specific details.

# **TWINSULATOR WINDOW SERIES SPECIFICATIONS**

Features / Options	Single Hung	Slider	Picture Window	Features / Options	Single Hung	Slider	Picture Window
COLOR:				GRIDS:			
Powder Coat Finish White Powder Coat Finish Bronze Powder Coat Finish Black* *AAMA 2604 Powder Coating	X X X	X X X	X X X	Flat Contoured (Not Available in Black) Simulated (Available in Black Only) *Linear, Straight Patterns Only	Optional Optional Optional	Optional Optional Optional	Optional Optional Optional
FRAME:				LOCKS / HARDWARE:			
2 5/8 " Thermally Improved Frame Thermally Improved Sash Constant Force Balance	X X X X	X X X	X X	Composite Sweep Lock Secondary Security Spring Latch Tilt Latch w/ Safety Adjustment	X X X	Х	
New Construction Fin	Optional	Optional	Optional	SCREEN OPTIONS:			
SAFETY:				Half Screen Fiberglass	X	X	
Structural Rating Forced Entry	LC-35 Grade 10	LC-40 Grade 10	C-50	Aluminum Wire Roll Form Frame	Optional X	Optional X	
GLASS PACKAGES:				WARRANTY:			
3/4 ~ OA Cardinal 366 Cardinal 340 XL Edge Spacer Double Low E Argon Laminated Glass Obscured Rain Bronze / Grey Tints Double Strength Glass Interior Glazed	X X Optional X Optional Optional Optional X X	X X Optional X Optional Optional Optional Optional X X	X X Optional X Optional Optional Optional Optional X	Residential Applications Commercial Applications	Limited Lifetime 10 Year	Limited Lifetime 10 Year	Limited Lifetime 10 Year

